Marion County Correctional Facility Breaking the Cycle of Incarceration

Comparing data from the 2007, 2011, and 2015 surveys

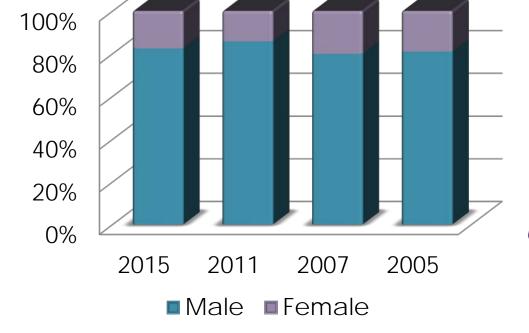
Factors to Consider

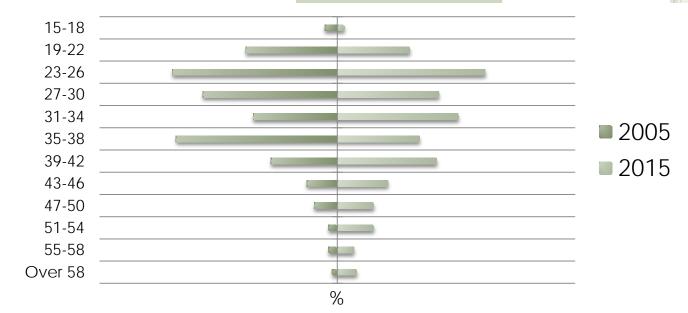
- The time-span between the 2007 study and the 2015 study was about 8 years.
- The 2007 study was conducted in July, the 2011 study was conducted in mid-December, and the 2015 study was conducted in May. When possible, data from the 2005 study is also included.
- The 2005, 2007, and 2011 surveys were completed by PacPRI. The 2015 study was completed by NPC Research.
- The jail population is constantly in flux, as such, data is presented in percentages, rather than raw totals, in order to compensate for population differences across studies.

Gender

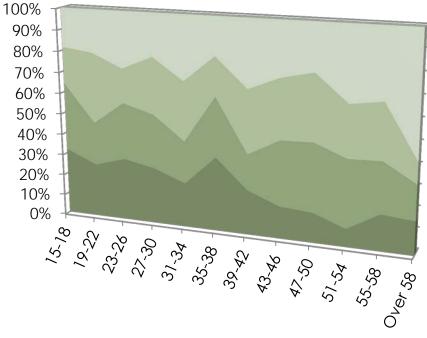
Year	Gender	Count	Percent
2015	Male	278	82.49%
2015	Female	59	17.51%
2011	Male	401	85.87%
2011	Female	66	14.13%
2007	Male	452	80.00%
2007	Female	113	20.00%
2005	Male	358	81.00%
2005	Female	84	19.00%

On average 4 out of 5 inmates are male







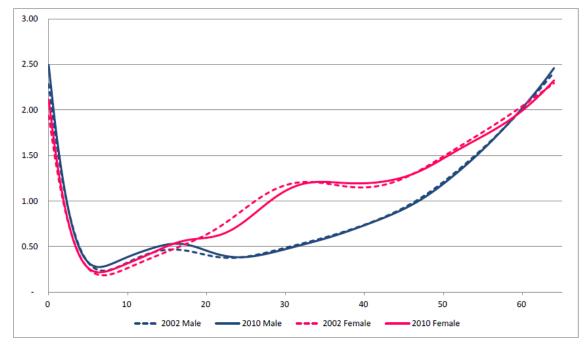


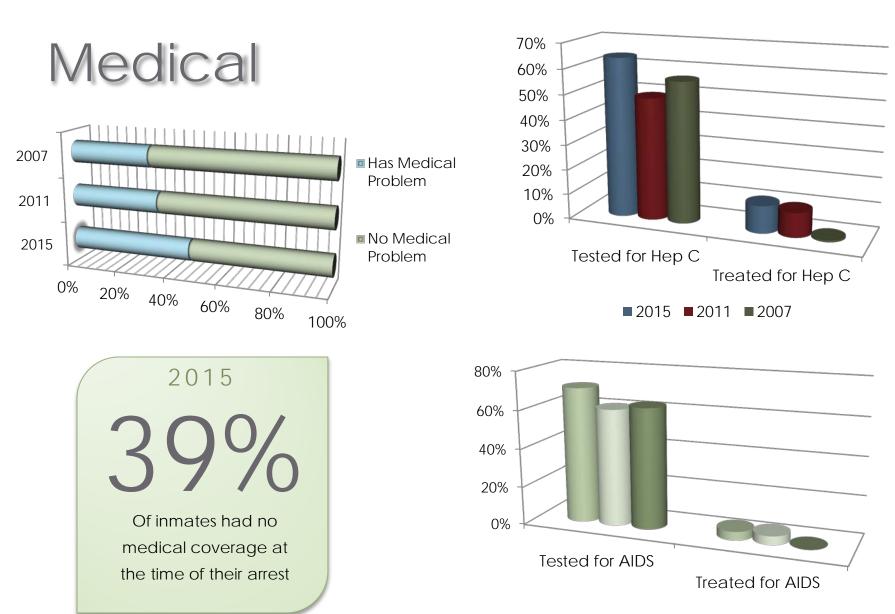
Of inmates are between the ages of 23 and 34

Aging Population

Aggregate Commercial Medical Costs by Age 2002 and 2010, Source: Society of Actuaries

317% increase in inmates age **51+** over the past 10 years

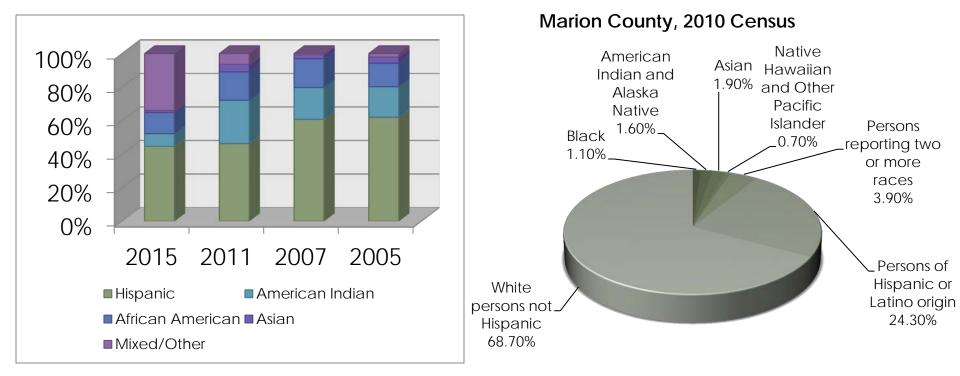




■2015 ■2011 ■2007

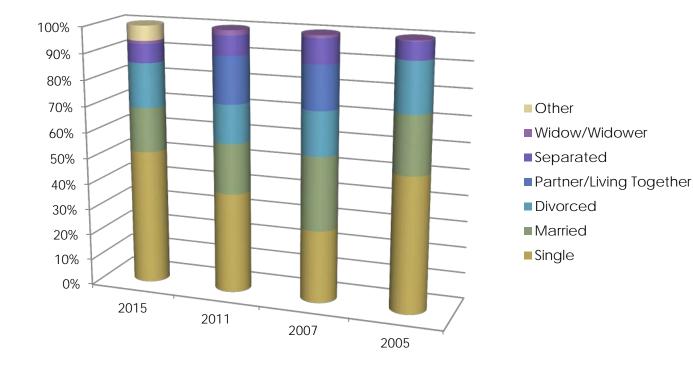
Race/Ethnicity

	2015	2011	2007	2005
White	52%	57%	54%	57%
Hispanic	21%	20%	28%	27%
American Indian	4%	11%	9%	8%
African American	6%	7%	8%	6%
Asian	1%	2%	1%	2%
Mixed/Other	16%	3%	0.4%	1%



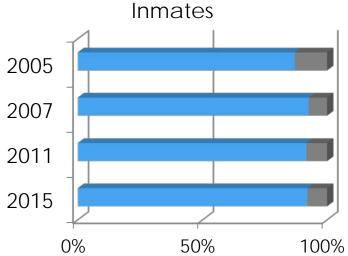
Marital Status

	2015	2011	2007	2005
Single	55%	39%	28%	52%
Married	18%	19%	28%	22%
Divorced	18%	15%	17%	19%
Partner/Living Together	0%	18%	17%	0%
Separated	8%	7%	9%	7%
Widow/Widower	1%	2%	1%	0%
Other	6%			



U.S. Citizenship



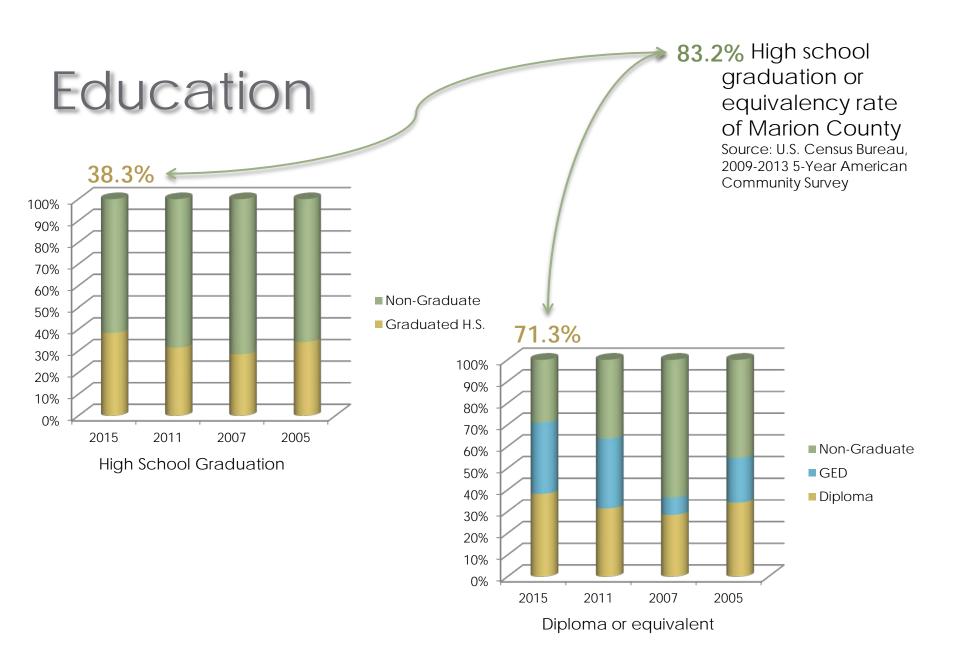


U.S. CitizenForeign

89.8%

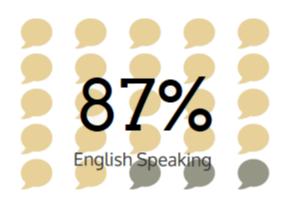
Total U.S. citizenship of Marion County

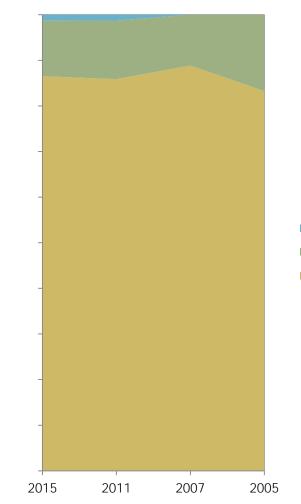
Source: U.S. Census Bureau, 2009-2013 5-Year American Community Survey



Primary Language

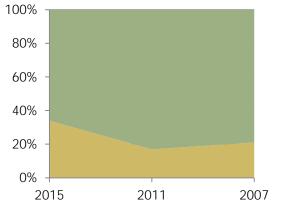
	2015	2011	2007	2005
English	87%	86%	89%	83%
Spanish	12%	13%	11%	17%
Other	1%	1%	0%	0%



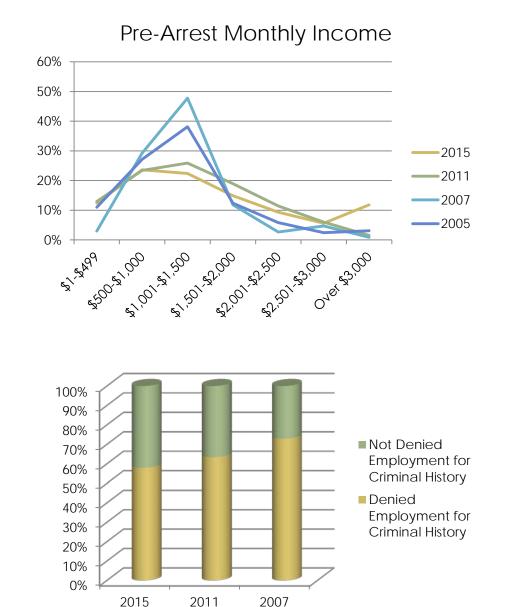


OtherSpanishEnglish

Employment



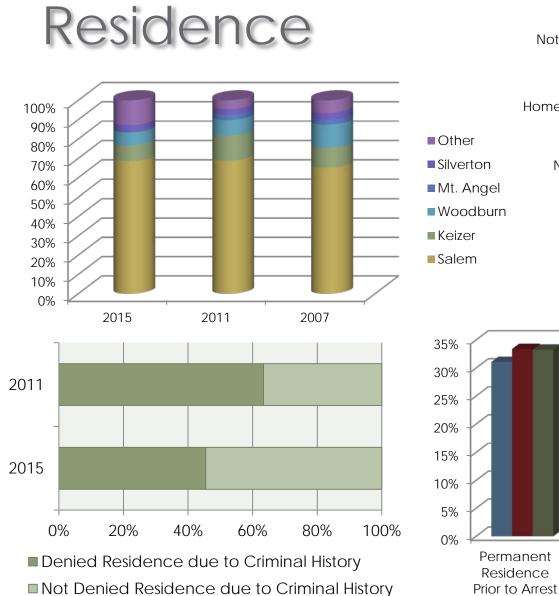
- Not Employed Post Release
- Employed Post Release

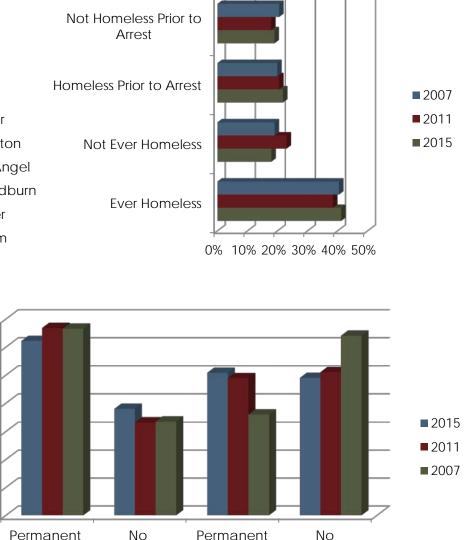


Employment 31% Anticipate employment following release Unemployed prior to arrest Of that... ...expect to earn less than \$24,000 a year

92.5% Employment rate of Marion County

Source: Bureau of Labor Statistic, 2014 Local Area Unemployment Statistics





Residence

Post Release

Permanent

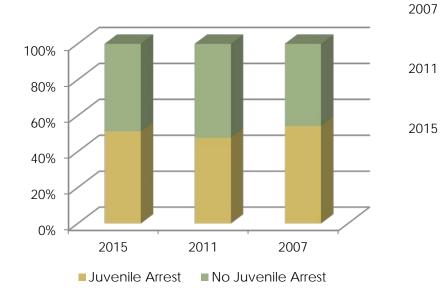
Residence Post Release

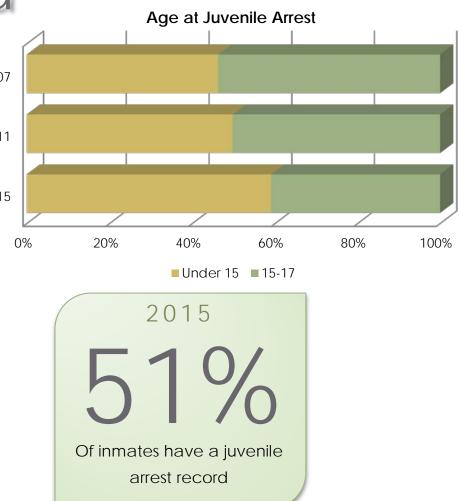
Permanent

Residence

Prior to Arrest

Juvenile Record

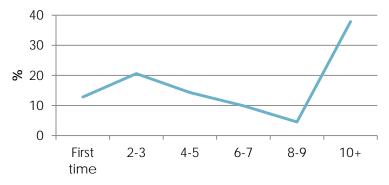




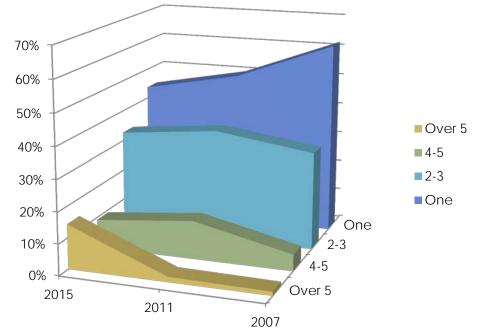


Jail Incarceration

Number of times ever in jail

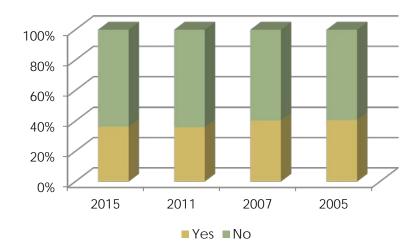


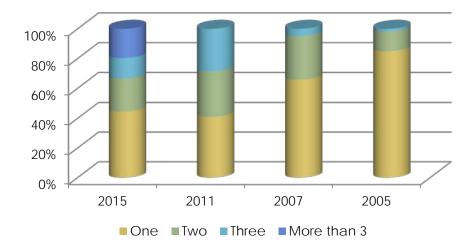
Number of times jail in past 12 months

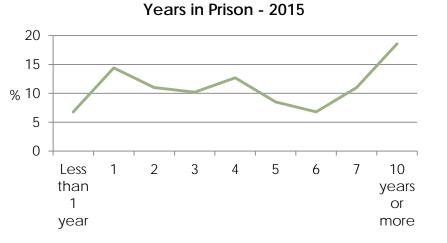


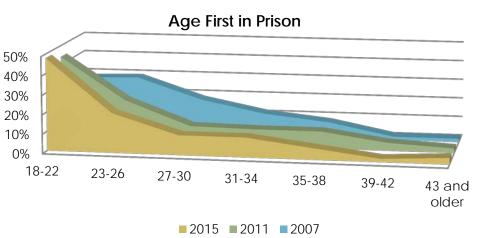
Prison Incarceration

Ever Serve Time in Prison



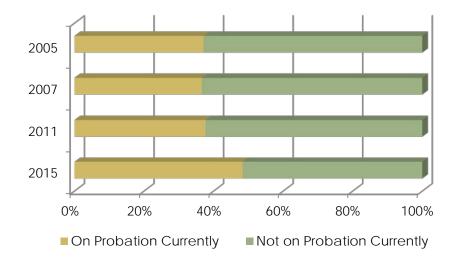




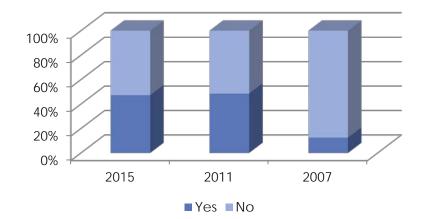


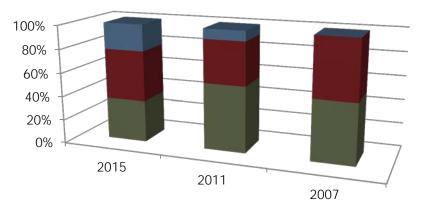
Times in Prison

Probation



Probation Ever Revoked







■ Technical ■ New Offense ■ Other

Family Incarceration

50% 45% 40% 55% 60% 50% 60% 50% 60% Father Father Mother

Parents - Ever in Jail

■ 2015 ■ 2011 ■ 2007 ■ 2005

Social Services - 2015

"Have you ever applied for and received the following services?"

Service Type	Apply	Receive	Varia	ince
Domestic Violence Services (Women)	44%	21%		23%
Housing Assistance	36%	13%		22%
Oregon Health Plan	75%	62%		13%
Cash assistance	29%	20%		9%
Vocational Rehab	14%	7%		7%
Mental Health Services	27%	20%		7%
Substance Abuse Treatment	35%	28%		7%
Other Program/Service	12%	6%		6%
Food Stamps	85%	79%		6%
Domestic Violence Services (Men)	8%	5%		4%
Marion County Health Department Services	23%	20%		3%
Child Care Subsidy	10%	8%		3%
Child Welfare	11%	8%		3%
Women's Clinic Services	42%	40%		2%
Head Start/Preschool	12%	10%		2%
Health Start Program	5%	4%		1%
Senior Services	2%	1%		1%

What should be our focus?

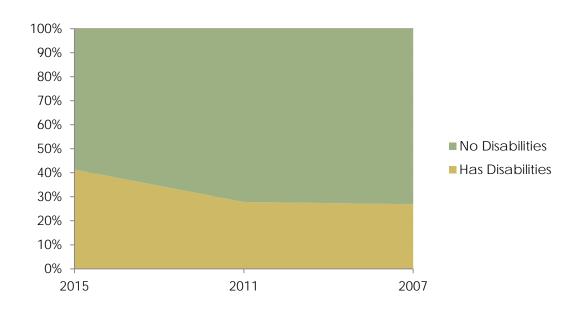
What is being sought? (Top 5)

Food Stamps Oregon Health Plan Domestic Violence Services (Women) Women's Clinic Services Housing Assistance

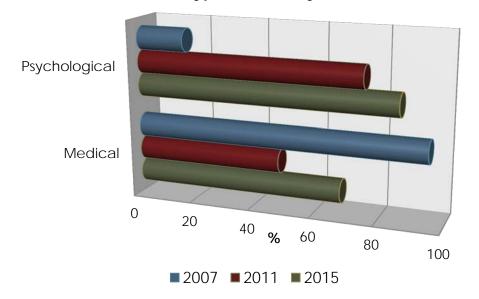
What is being received? (Top 5)

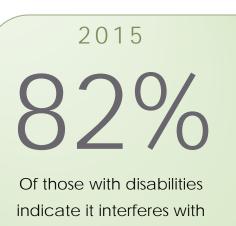
Food Stamps Oregon Health Plan Women's Clinic Services Substance Abuse Treatment Domestic Violence Services (Women)

Disabilities



Type of Disability

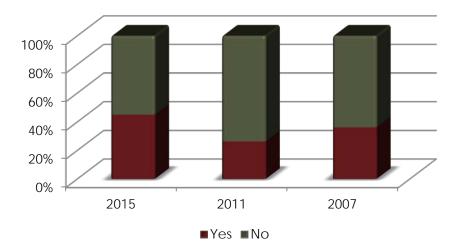




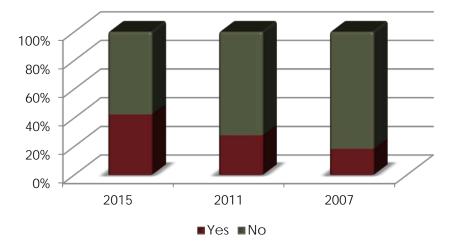
finding employment

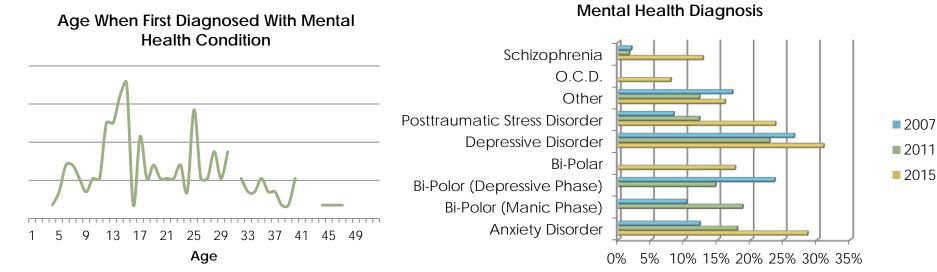
Mental Health

Ever Receive Mental Health Diagnosis



Ever Receive Mental Health Services





Mental Health Continued

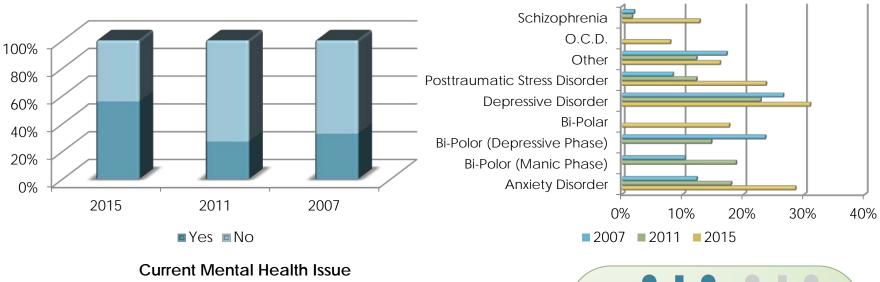
Current Mental Health Problem

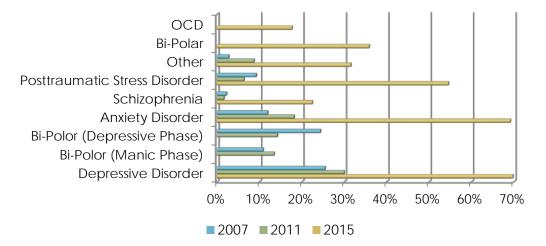
Mental Health Diagnosis

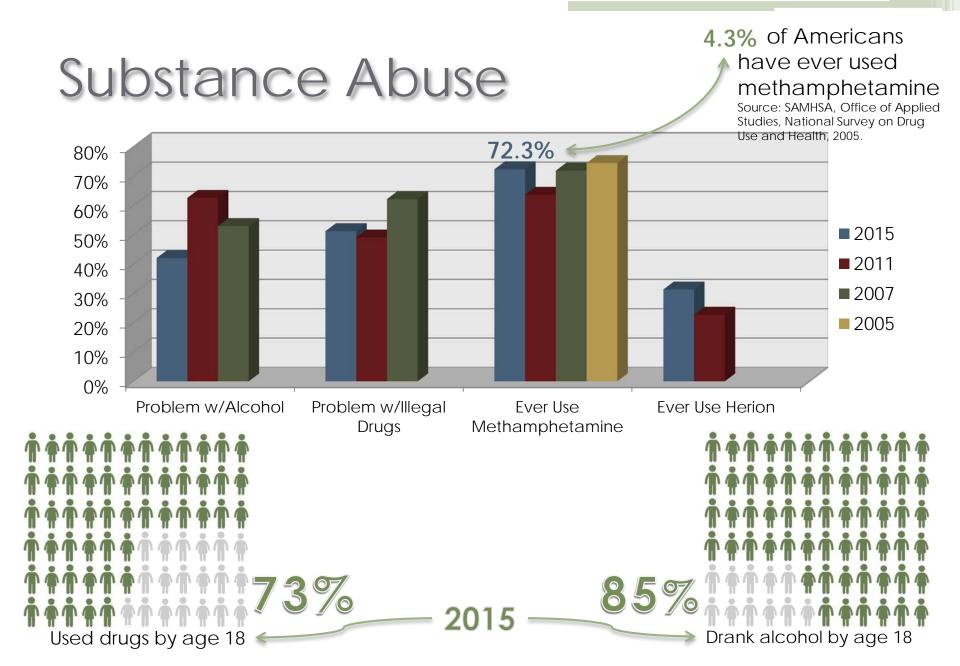
in

Has been hospitalized for a

psychiatric condition

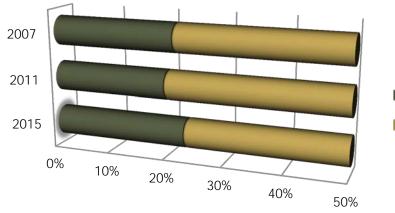




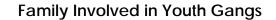


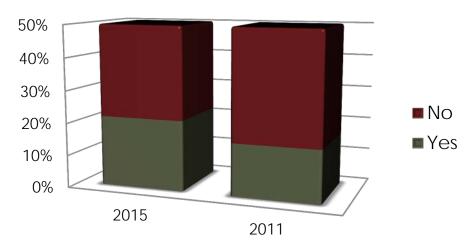
Youth Gangs

Ever Involved in Youth Gangs







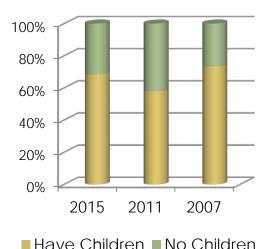


Families and Children

- o 68% of inmates reported having children
- o 221 inmates had 601 children
 - Average 2.7 children per family
 - 32% of 601 children were newborn to age 5

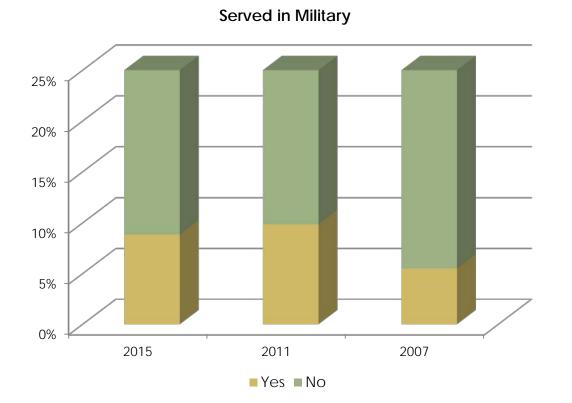


Of inmate parents had children under the age of 18



- Children currently living with:
 - Spouse/partner 50%
 - Grandparents 15%
 - Foster care 7%

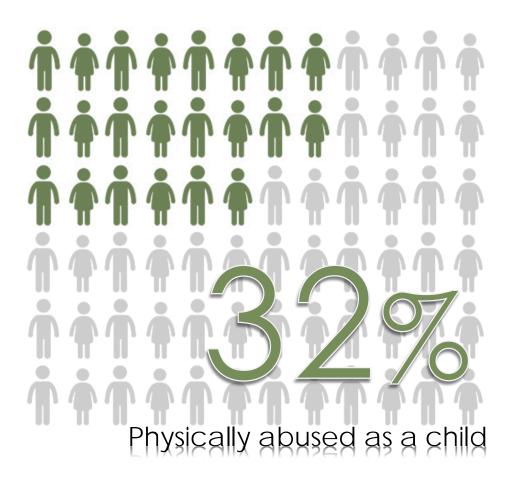
Veterans



²⁰¹⁵

Of incarcerated veterans who deployed, report using drugs or alcohol to reduce or eliminate recollections of events

Domestic Violence/Abuse - 2015



27.9% of inmates were neglected as a child



Witnessed domestic violence involving their parent(s)

Female Inmates - 2015





79.3% of female inmates have had a partner control their daily activities

3 out of 4 have been victims of sexual abuse

Physically abused by spouse / partner while pregnant

Marion County Correctional Facility - 2015 Survey Summary

- The jail population is aging, causing county medical cost per inmate to rise
- We're seeing a downward trend in the age of first arrest and age of first prison incarceration. What can be done to reach juveniles earlier?
- Employment continues to be a barrier post-release
- Drug use is still a strong indicator of incarceration
- Inmates state that employment and housing are the greatest concerns overall
- Additional access to services is needed in the areas of housing, health insurance, and domestic violence
- The main reason inmates indicate they are in jail today bad choices.
 What can be done to help inmates make better life choices?

Questions?

