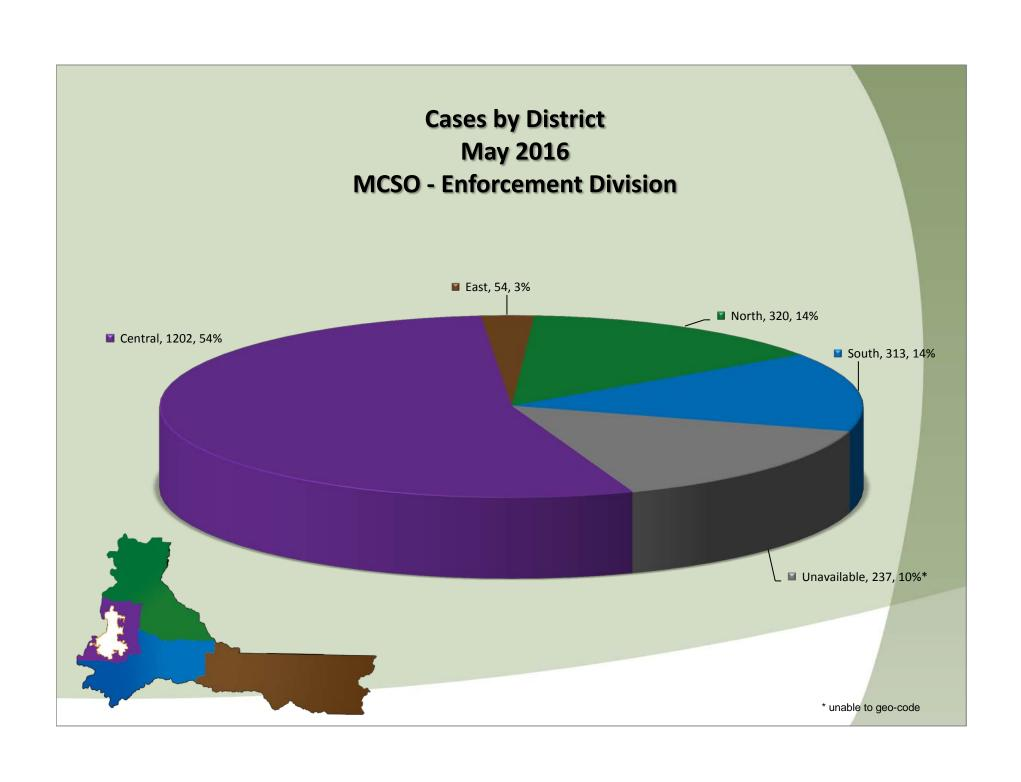
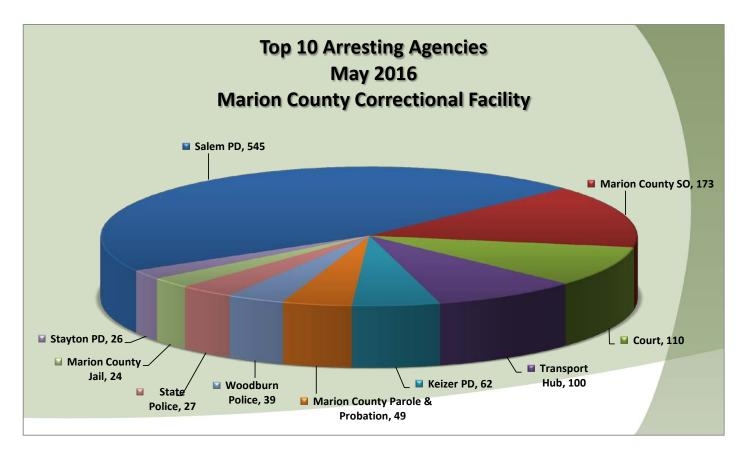
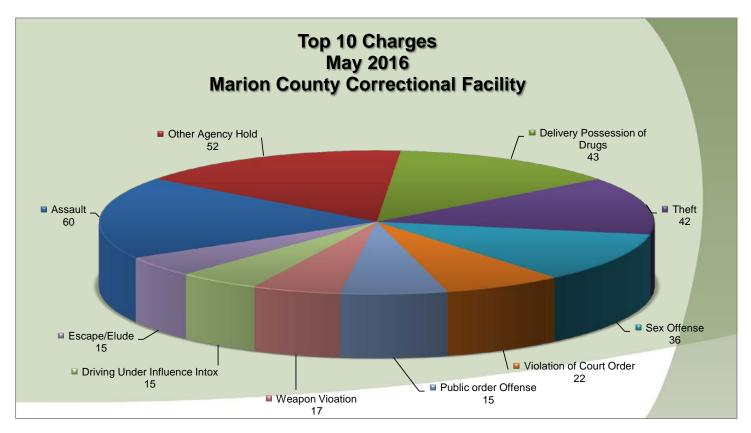


Other Types	#	%	Other Types	#	%
Stolen Vehicle	51	2.18%	Intoxicated Person	7	0.30%
Audible Alarm - Police	50	2.14%	#N/A	6	0.26%
Illegal Parking	50	2.14%	Driving While Suspended	5	0.21%
Traff Stop / Violation	47	2.01%	Unconscious / Unresponsive	5	0.21%
Trespass	47	2.01%	Overdose	5	0.21%
Disturbance	45	1.93%	Found Person	4	0.17%
Harassment	44	1.88%	P&P Check	4	0.17%
Burglary	38	1.63%	Officer Needs Cover	4	0.17%
Civil Problem	36	1.54%	Follow Up	3	0.13%
Runaway Juvenile	34	1.46%	Menacing	3	0.13%
Sex Offense	33	1.41%	Armed Person	3	0.13%
Accident Hit and Run	33	1.41%	Robbery	2	0.09%
Animal Complaint	32	1.37%	Emergency Message	2	0.09%
Warrant Number Assignment	28	1.20%	Fire Works	2	0.09%
E911 Hangup	26	1.11%	Water Rescue	2	0.09%
Miscellaneous Crime	25	1.07%	Open Door / Window	2	0.09%
Theft - Shoplift	24	1.03%	Graffiti	2	0.09%
Found Property	24	1.03%	Grass Fire Low Risk	2	0.09%
Assault Simple	21	0.90%	Liquor Violation	2	0.09%
Assist Other Agency- Oregon State Pol	21	0.90%	Missing Property	1	0.04%
Shots Fired	18	0.77%	Fire, Non Structure Low Risk	1	0.04%
Missing Person	16	0.68%	Search and Rescue	1	0.04%
Drug Offense	16	0.68%	Armed Robbery	1	0.04%
Fraudulent Document	16	0.68%	Smoke, Structure	1	0.04%
Area Check	12	0.51%	Structure Fire	1	0.04%
Driving Under Influence	10	0.43%	Escaped Criminal	1	0.04%
Field Interrogation Report	10	0.43%	Car Fire	1	0.04%
Silent Alarm - Police	10	0.43%	Bomb Threat/ Device	1	0.04%
Prowler	9	0.39%	Eluding	1	0.04%
Death Investigation	9	0.39%	Fire, Non Structure High Risk	1	0.04%
Ordinance Violation	9	0.39%	Shots Fired at Residence	1	0.04%
Fight	8	0.34%	Tow	1	0.04%

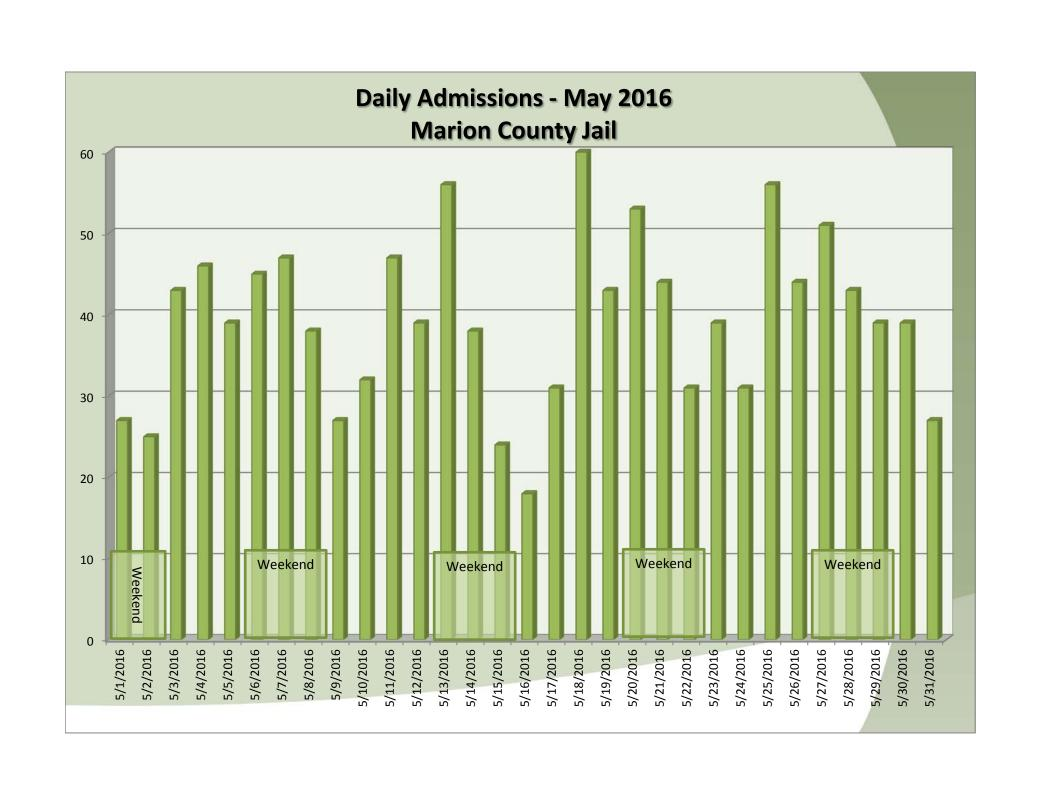


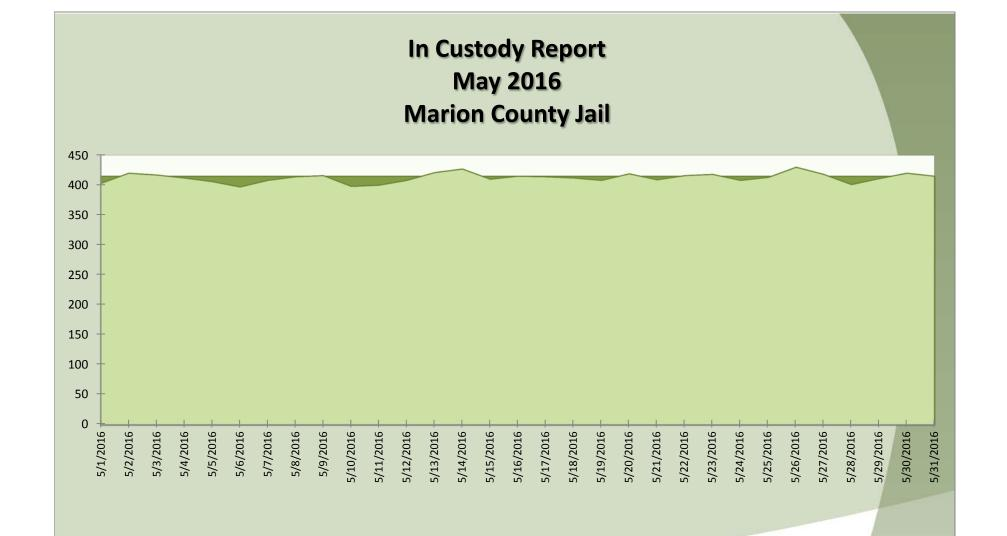


All Others						
Agency	#	%				
Silverton PD	16	1.31%				
Aumsville PD	10	0.82%				
Mount Angel PD	6	0.49%				
Gervais PD	4	0.33%				
Other Agency	3	0.25%				
Hubbard PD	3	0.25%				
US Marshal Serivce	2	0.16%				
#N/A	1	0.08%				

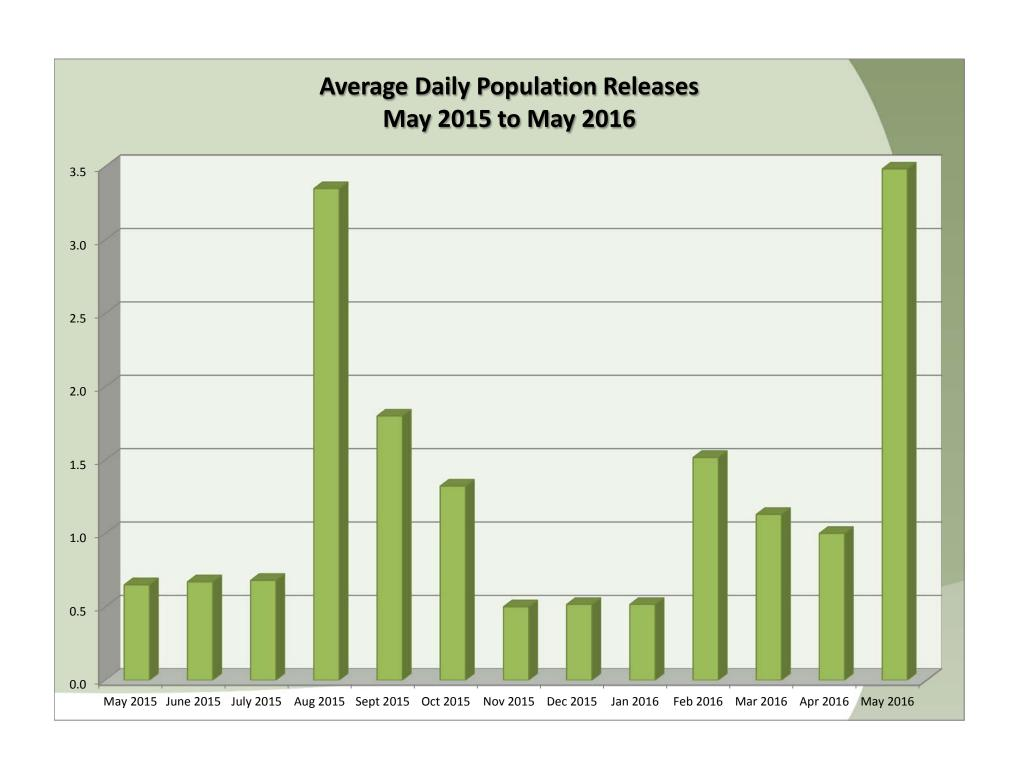


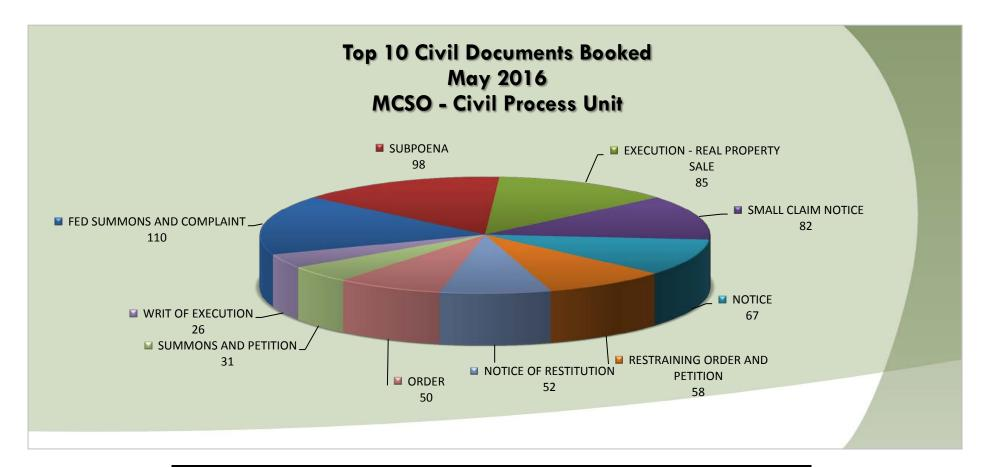
All Others						
Charge	#	%	Charge	#	%	
Driving Offense	13	3.1%	Kidnapping	5	1.2%	
Trespass	12	3.0%	Fraud	4	1.0%	
Publicorder Offense	12	2.9%	Homicide	3	0.8%	
Burglary	12	2.8%	Endangerment of a Minor	2	0.4%	
Stalking or Intimidation	9	2.1%	Fish/Animal/Game Offense	1	0.2%	
Criminal Mischief	8	1.9%	Arson	1	0.2%	
Robbery	5	1.2%	Forgery	1	0.2%	





■ In Custody■ Capacity



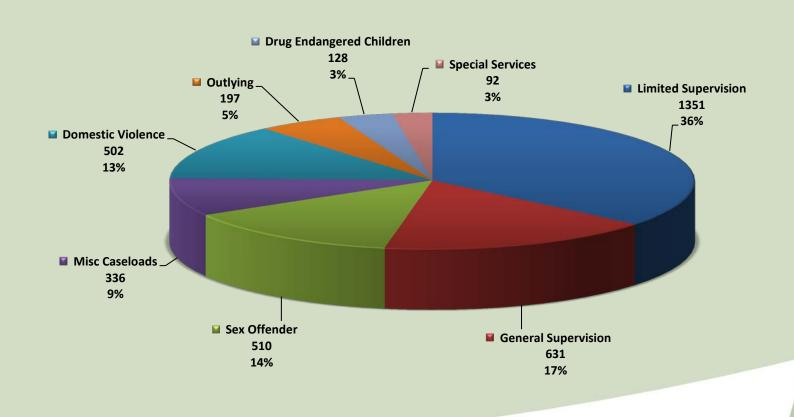


All Others					
Туре	#	%	Туре	#	%
MOTION	17	2.4%	TEMPORARY PROTECTION ORDER	3	0.4%
SUMMONS AND COMPLAINT	13	1.8%	SUMMONS-DELINQUENCY	2	0.3%
WRIT OF GARNISHMENT	6	0.8%	TEMPORARY RESTRAINING ORDER	2	0.3%
ORDER RENEWING RESTRAINING ORD	5	0.7%	SUMMONS	1	0.1%
STALKING PROTECTION ORDER	4	0.6%			

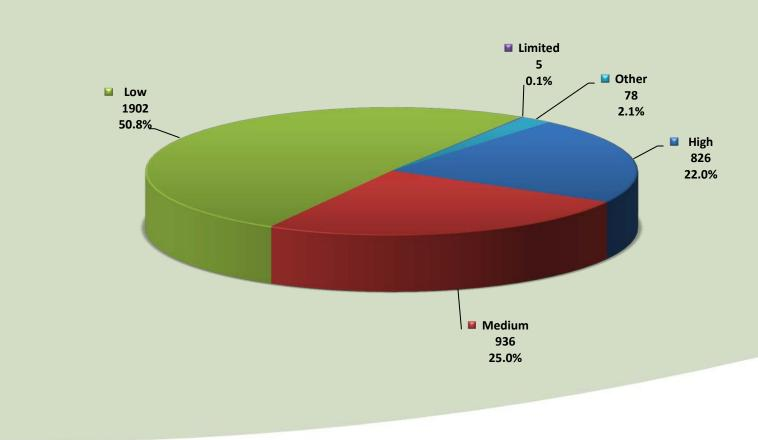


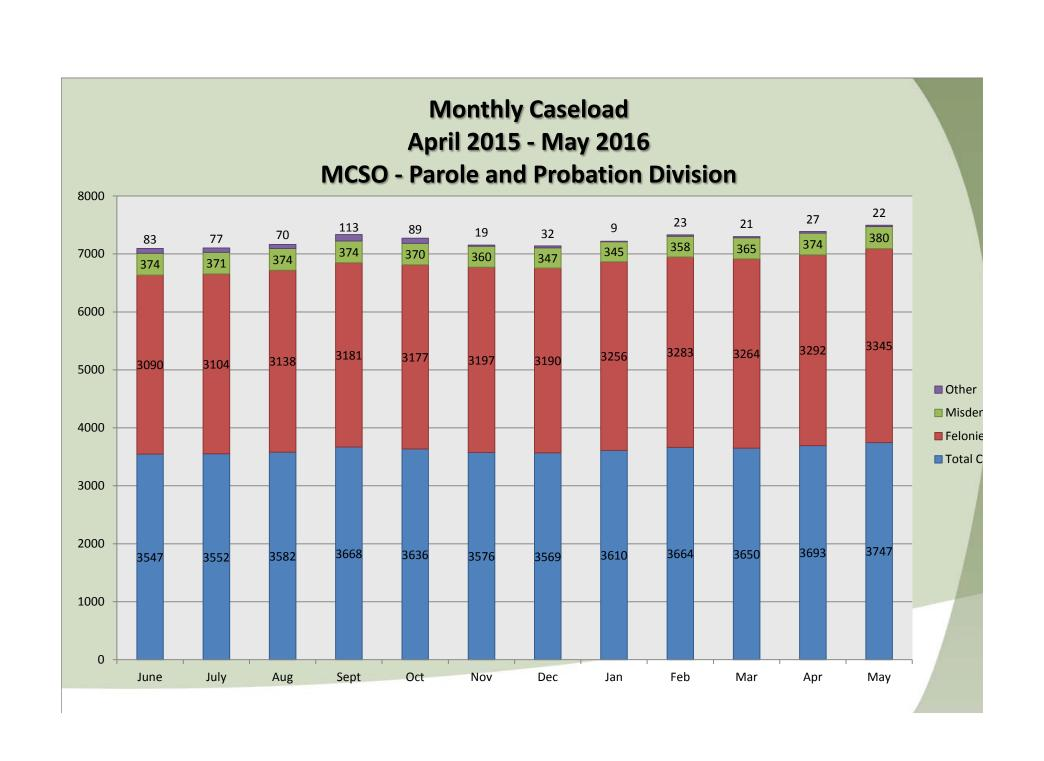


Supervision Caseloads May 2016 MCSO - Parole and Probation Division









Division	Page/Chart	Description
Enforcement	Top 15 Law Enforcement	Calls for services that are issued a
	Calls for Service	case number by type of call.
Enforcement	Cases by District	Provides the calls for service that are
		assigned a case number by
		geographical area.
Institutions	Top 10 Arresting	Represents the number of individuals
	Agencies	brought to the Marion County jail by
		criminal justice agency.
Institutions	Top 10 Charges	Displays the most serious charge for
		inmates being held at the Marion
		County jail.
Institutions	Admits	Shows the number of inmates
		admitted to the Marion County jail by
		each day of the month.
Institutions	In Custody	Provides the number of offenders
		held in the Marion County jail by
		date. The budget line indicates the
		budgeted capacity of the jail.
Institutions	Population Releases	The Marion County jail frequently
		releases offenders when the jail is
		over capacity. Population Releases
		represents the average daily releases
		over the last year.
Operations	Civil Documents	Displays the number and type of civil
		documents served by the Marion
	6	County Sheriff's Office.
Operations	Crime Prevention Events	Community Events attended by
		Marion County Sheriff's Office,
		Community Relations Unit. (Updated
0 1:		quarterly.)
Operations	Judicial Security Trials and	Represents the number of criminal
	Hearings	and civil trials and hearings at
		facilities the Sheriff's Office Judicial
		Security Unit provides security for
Darole and	Cup on dision Casalands	and transports inmates to.
Parole and Probation	Supervision Caseloads	Shows the number of offenders
Parole and	Risk Score	under supervision by caseload type
Probation	INISK SCOLE	Risk Score is used by Marion County Sheriff's Office to allocate more
1 TODERIOTT		resources to offenders at a higher risk
		to re-offend.
Parole and	Monthly Caseload	Provides the number of offenders
Probation		under supervision in Marion County
		by type of offense.