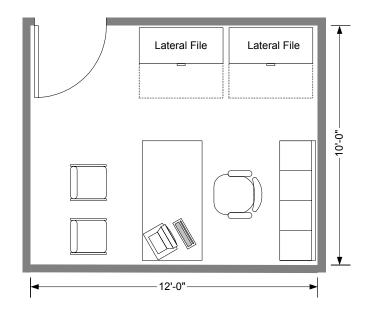
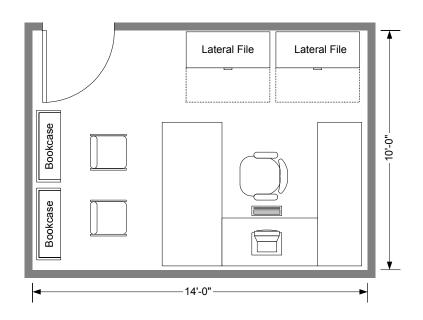
Description and Legend

Full Height Wall (Steel Studs w/ Gypsum Board on Each Side)
Modular Wall Panel (Varying Heights)
Freestanding Desk or Systems Furniture Work Surface
Desk Chair
Visitors Chair
File Cabinet with Drawer Clearance
Systems Furniture Overhead Storage Unit
Bookcase (Height Varies)
Personal Computer or C.R.T.
Circulation and Access Space: Circulation space is required within component's net usable area for access to workstations, equipment, main circulation between aisles, etc. An allowance for this additional circulation is added to the total net space requirement of each department.

DSA KMD Appendix B1 Page 1

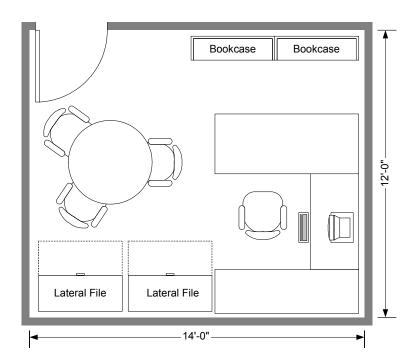


PO 3 Private Office 120 Net Square Feet

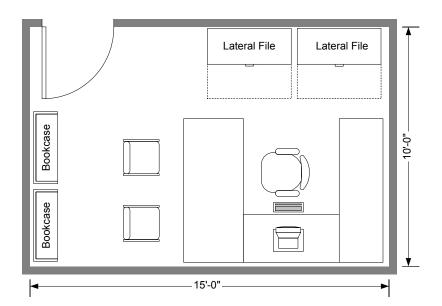


PO 4
Private Office
140 Square Feet

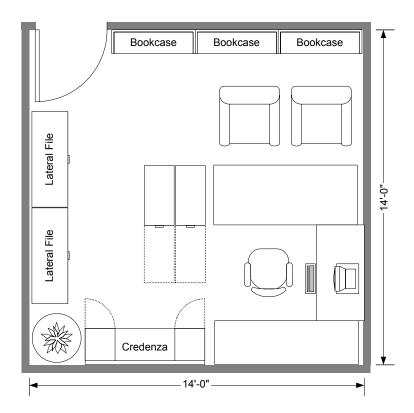
All space programming standards illustrations are diagrammatic and are not intended to represent actual furniture systems and/or arrangements that may exist, or be specified during design.



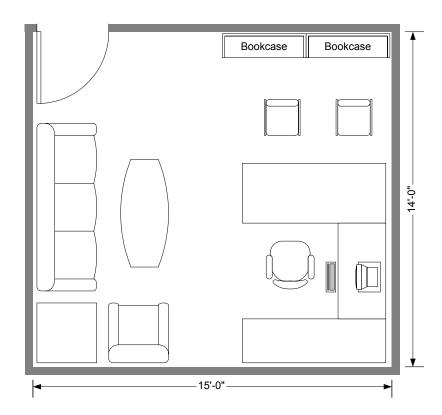
PO 5 Private Office 168 Net Square Feet



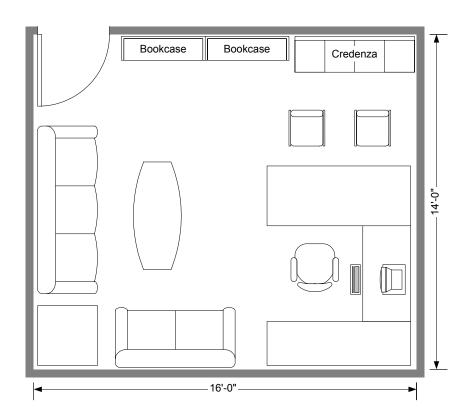
PO 5A Private Office 150 Net Square Feet



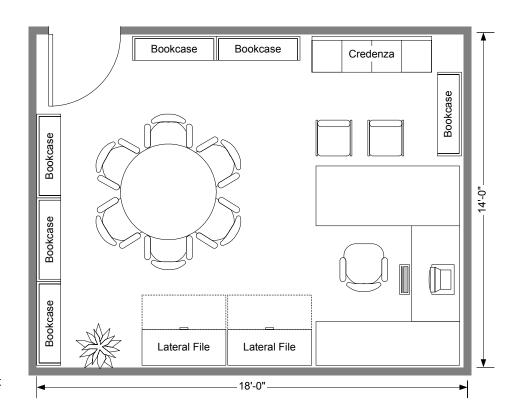
PO 6 Private Office 196 Square Feet



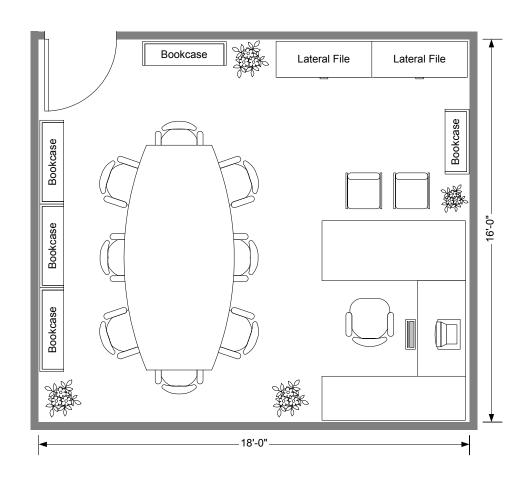
PO 6APrivate Office
210 Square Feet



PO 7 Private Office 224 Net Square Feet

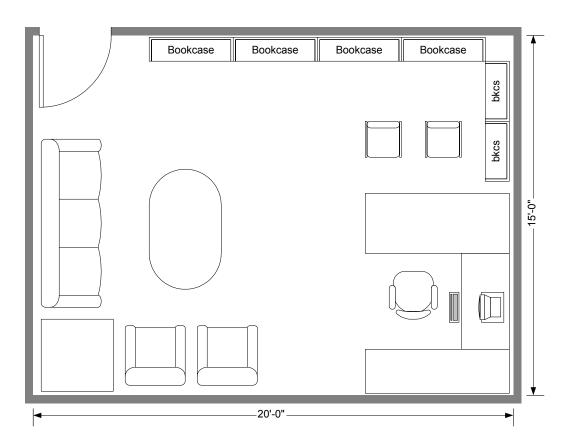


PO 8 Private Office 252 Net Square Feet



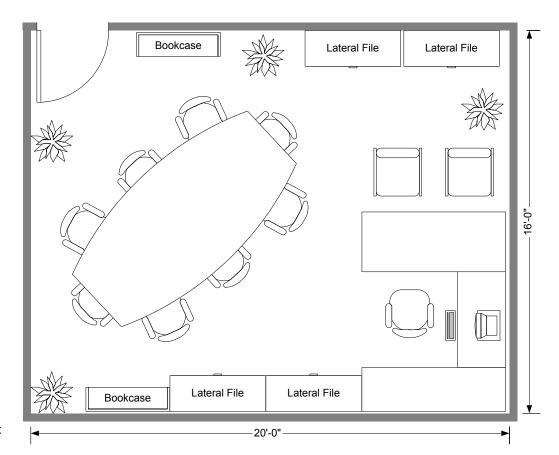
PO 9 Private Office 288 Square Feet

All space programming standards illustrations are diagrammatic and are not intended to represent actual furniture systems and/or arrangements that may exist, or be specified during design.

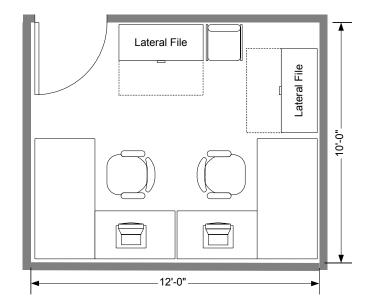


PO 9A Private Office 300 Net Square Feet

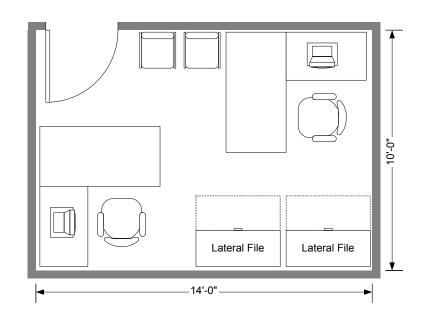
All space programming standards illustrations are diagrammatic and are not intended to represent actual furniture systems and/or arrangements that may exist, or be specified during design.



PO 10 Private Office 320 Square Feet

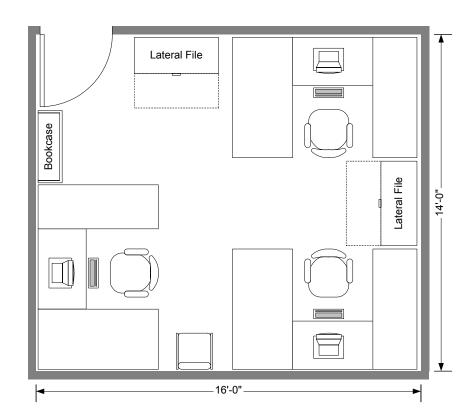


SPO 1Share Private Office
120 Net Square Feet



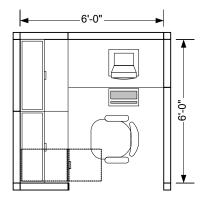
SPO 2 Shared Private Office 140 Net Square Feet

All space programming standards illustrations are diagrammatic and are not intended to represent actual furniture systems and/or arrangements that may exist, or be specified during design.

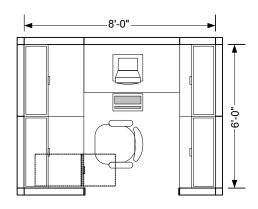


SPO 3 Shared Private Office 224 Square Feet

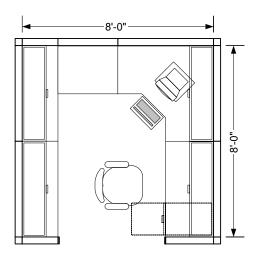
Space Programming Standards Systems Furniture Workstations



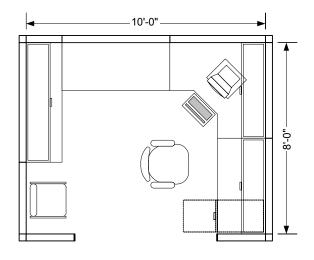
SF 1 Semi-Private Workstation 36 Net Square Feet



SF 2Semi-Private Workstation
48 Square Feet



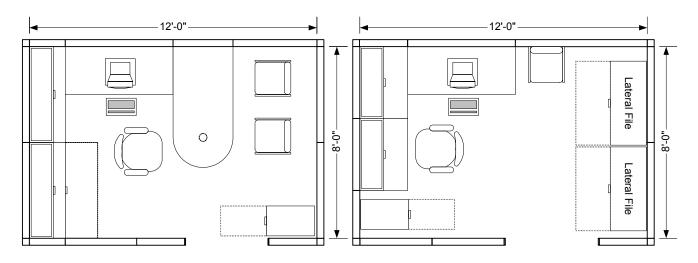
SF 3 Semi-Private Workstation 64 Square Feet



SF 4Semi-Private Workstation 80 Square Feet

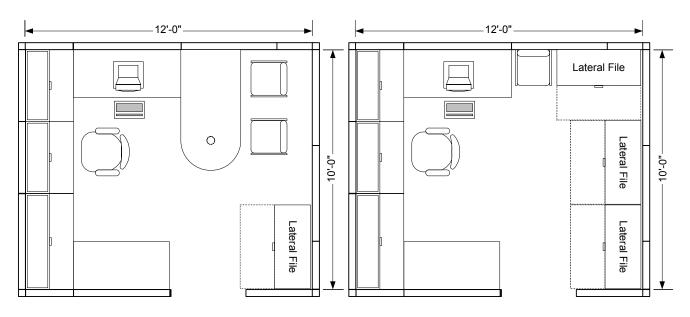
All space programming standards illustrations are diagrammatic and are not intended to represent actual furniture systems and/or arrangements that may exist, or be specified during design.

Space Programming Standards Systems Furniture Workstations



SF 5 (Scheme A) Semi-Private Workstation 96 Net Square Feet

SF 5 (Scheme B) Semi-Private Workstation 96 Net Square Feet

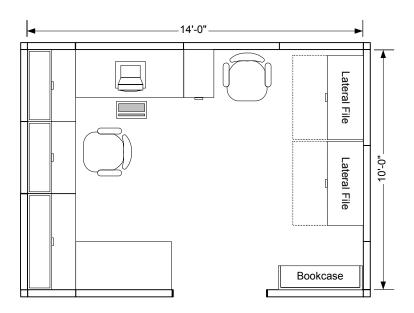


SF 6 (Scheme A) Semi-Private Workstation 120 Net Square Feet

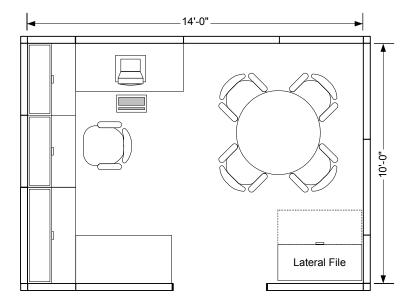
SF 6 (Scheme B) Semi-Private Workstation 120 Net Square Feet

All space programming standards illustrations are diagrammatic and are not intended to represent actual furniture systems and/or arrangements that may exist, or be specified during design.

Space Programming Standards Systems Furniture Workstations



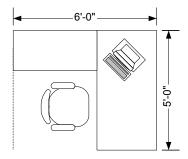
SF 7 (Scheme A) Semi-Private Workstation 140 Net Square Feet



SF 7 (Scheme B) Semi-Private Workstation 140 Net Square Feet

All space programming standards illustrations are diagrammatic and are not intended to represent actual furniture systems and/or arrangements that may exist, or be specified during design.

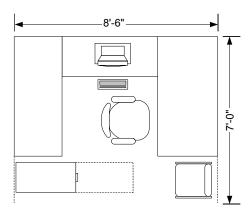
Space Programming Standards Freestanding Furniture Workstations



8'-6"

OW 1Freestanding Furniture Workstation 30 Net Square Feet

OW 2Freestanding Furniture Workstation
42 Net Square Feet



OW 3Freestanding Furniture Workstation
60 Net Square Feet